Oxford University MATLAB Installation

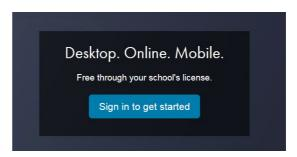
To install MATLAB onto your computer, go to the **University of Oxford MATLAB Portal**: https://uk.mathworks.com/academia/tah-portal/university-of-oxford-30972477.html

The University of Oxford MATLAB Portal is a page on the MathWorks website that has been customized for Staff and Students at the University of Oxford.

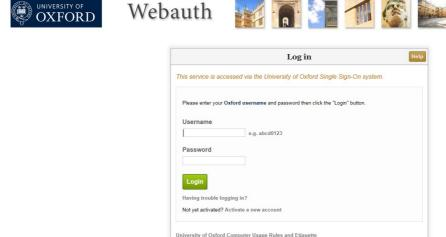
Then click on the blue button

Sign in to get started

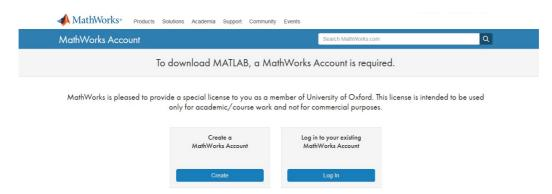
as shown on the right.



Use your University of Oxford, Single Sign On Username and Password:



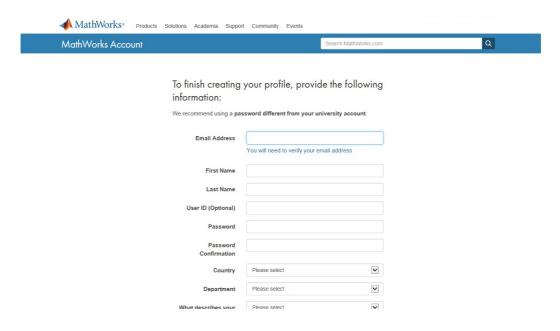
Then click on Create a MathWorks account:



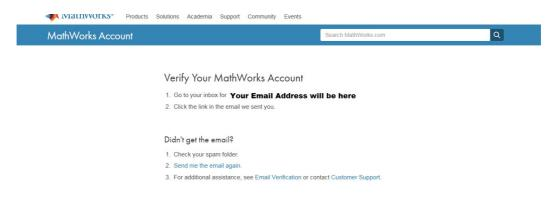
To register to use MATLAB, you need to use your Oxford University e-mail address.

The address must end with ox.ac.uk.

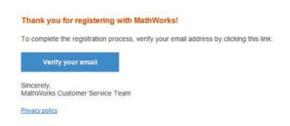
Then fill in the rest of the form:



The system will then send you an e-mail:

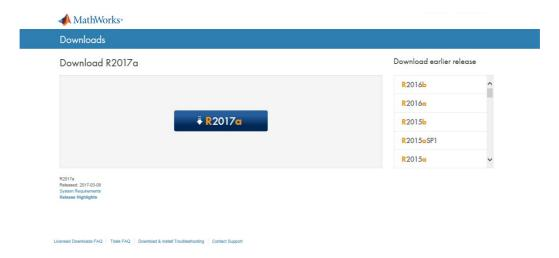


Click on the link in the e-mail:



This will then take you directly to the MATLAB download page.

On the Download Page, select a version of MATLAB to install:



- 1. Mac users, see next page before selecting a release.
- 2. When you run the installer, you will be asked to select an an **Installation Method**. Select **Log in** with a MathWorks Account.
- Later, you will be asked enter an e-mail address and Password. Use the
 e-mail address and Password that you used to create your account on the
 MathWorks web site.
- 4. When asked to **Select a license**, Choose the license with the **Individual** Label.
- 5. When ask to select the products, there are over 80 additional toolboxes available to install. If you are using a wireless connection, or standard broadband network connection at home, it will take many hours to download all the toolboxes. In these cases, select just MATLAB and the toolboxes you need. You can run the installer again later and add additional toolboxes.

If you have any problems, look at the MATLAB Information website for Oxford: www.eng.ox.ac.uk/matlab

All users in the University get free access to extensive online training via https://matlabacademy.mathworks.com

Which release of MATLAB to download for my Mac?

If you are using **macOS 10.15** or above, then you can download and install MATLAB release **R2022a**.

To find which version of OS you are using.

On the Mac, Click on the apple in the top far left.

Select About this Mac

If you have an older version of the Mac operating system, you will have to download an older release of MATLAB. See the table below.

mac Operating System		MATLAB Release to Use
Monterey	MacOS 12	R2022a
Big Sur	MacOS 11	R2021a or b
Catalina	macOS 10.15	R2020b
Mojave	macOS 10.14	R2020b
High Sierra	macOS 10.13.6	R2020a
High Sierra	macOS 10.13.x	R2019a
Sierra	macOS 10.12	R2019a
El Capitan	OS X 10.11	R2018a
Yosemite	OS X 10.10	R2017a

For more information see:

https://uk.mathworks.com/support/requirements/previous-releases.html

Izzi Mear (izzi.mear@eng.ox.ac.uk) Sept 2022

version 6.0